

Tel: 1-800-722-8197 1-631-595-2217 Fax: 1-631-667-5484 EMAIL: sales@challelec.com WEB: www.challengeelectronics.com ISO 9001/14001:2015 Certified

INDICATORS • SPEAKERS • SOUND TRANSDUCERS • ENCLOSURES • MICROPHONES • BATTERY ACCESSORIES

CT05E-04S310-1

Former P/N: CT05ES-04310-1

Rev. 5-2023 RoHS3 & REACH Electromagnetic Sound Transducers

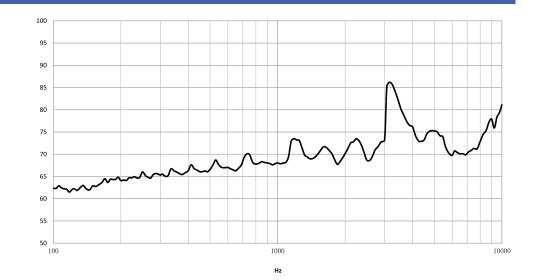


Operating Characteristics

ELECTRICAL	
Rated Voltage	3.0 Vo-p
Operating Voltage	2.5 to 4.5 Vo-p
Coil Resistance	10 ± 1.5 Ω
Max Current at V Rated	120 mA

ACOUSTIC

Min SPL at V Rated	80 dB
Test Conditions	10 cm
fo	3100 Hz



Physical Characteristics

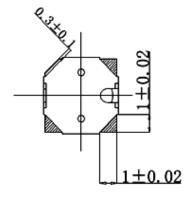
MATERIAL

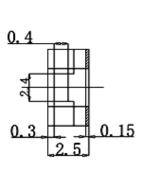
Housing	LCP
Diaphragm	Iron
Solder Pad	DSn (Brass)

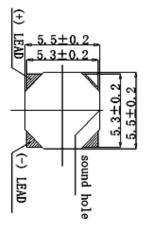
TEMPERATURE RANGES

Operating	-40 to +85 °C
Storage	-40 to +85 °C

Weight 0.3 g







General tolerance = ± 0.5 mm and all measurements in mm unless otherwise noted.

Revision	Description	Ву	Date
4-2020	Updated Mechanical Drawing - added default tol. +/- 0.5 mm, default resonant freq. tol. +/- 500 Hz	WS	2020-09-08
5-2023	Updated photo. Updated to 2-page format.	CT	2023-01-24

Warranty: For a period of one (1) year from date of shipping under normal operations conditions. This warranty does not apply to products damaged through misuse, abuse, improper installation, alteration, rework, or attempt to repair.

The information contained herein is believed to be correct, but no guarantee or warranty, express or implied, with respect to accuracy, completeness or results is extended and no liability is assumed. Challenge Electronics reserves the right to make changes in any specification, data or material contained herein.



Tel: 1-800-722-8197 1-631-595-2217 Fax: 1-631-667-5484 EMAIL: sales@challelec.com WEB: www.challengeelectronics.com ISO 9001/14001:2015 Certified

INDICATORS • SPEAKERS • SOUND TRANSDUCERS • ENCLOSURES • MICROPHONES • BATTERY ACCESSORIES

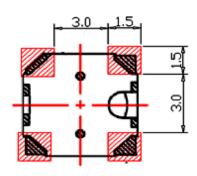
CT05E-04S310-1

Former P/N: CT05ES-04310-1

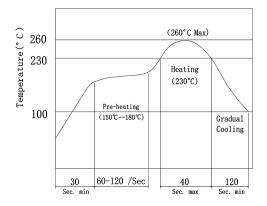
Rev. 5-2023 RoHS3 & REACH Electromagnetic Sound Transducers



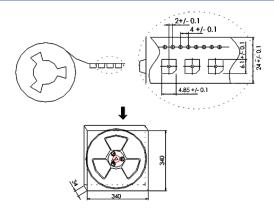
Recommended Footprint



Recommended Reflow Profile



Tape & Reel Packaging



Revision	Description	Ву	Date
4-2020	Updated Mechanical Drawing - added default tol. +/- 0.5 mm, default resonant freq. tol. +/- 500 Hz	WS	2020-09-08
5-2023	Updated photo. Updated to 2-page format.	CT	2023-01-24

Warranty: For a period of one (1) year from date of shipping under normal operations conditions. This warranty does not apply to products damaged through misuse, abuse, improper installation, alteration, rework, or attempt to repair.

The information contained herein is believed to be correct, but no guarantee or warranty, express or implied, with respect to accuracy, completeness or results is extended and no liability is assumed. Challenge Electronics reserves the right to make changes in any specification, data or material contained herein.