

Tel: 1-800-722-8197 1-631-595-2217 Fax: 1-631-667-5484 EMAIL: sales@challelec.com WEB: www.challengeelectronics.com ISO 9001/14001:2015 Certified

INDICATORS • SPEAKERS • SOUND TRANSDUCERS • ENCLOSURES • MICROPHONES • BATTERY ACCESSORIES

CT10E-04S283-6

Rev. 1-2024 RoHS3 & REACH Electromagnetic Sound Transducers

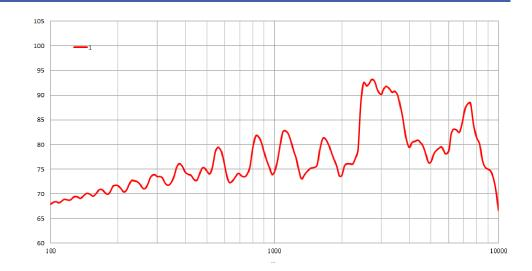


Operating Characteristics

ELECTRICAL	
Rated Voltage	3.6 Vo-p
Operating Voltage	3 to 4.5 Vo-p
Coil Resistance	18 ± 5 Ω
Max Current at V Rated	100 mA

ACOUSTIC

Min SPL at V Rated	90 dB
Test Conditions	10 cm
fo	2830 Hz



Physical Characteristics

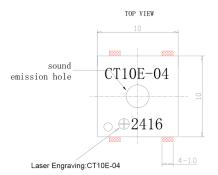
MATERIAL


Housing	Black LCP	
Diaphragm	Iron	
Solder Pads	Brass	

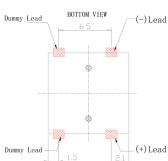
TEMPERATURE RANGES

Operating	-30 to +70 °C
Storage	-40 to +85 °C

Weight 0.8 g







General tolerance = ± 0.5 mm and all measurements in mm unless otherwise noted.

Revision	Description	Ву	Date
0-2024	Original Specification	AL	2024-04-08
1-2024	Mechanical drawing was updated to show change in tolerance of the width of the solder pads which was changed from 4-1.5mm to 4-1.0mm	KG	2024-11-12

Warranty: For a period of one (1) year from date of shipping under normal operations conditions. This warranty does not apply to products damaged through misuse, abuse, improper installation, alteration, rework, or attempt to repair.

The information contained herein is believed to be correct, but no guarantee or warranty, express or implied, with respect to accuracy, completeness or results is extended and no liability is assumed. Challenge Electronics reserves the right to make changes in any specification, data or material contained herein.



Tel: 1-800-722-8197 1-631-595-2217 Fax: 1-631-667-5484 EMAIL: sales@challelec.com WEB: www.challengeelectronics.com ISO 9001/14001:2015 Certified

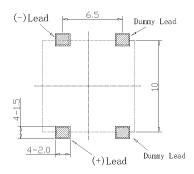
INDICATORS • SPEAKERS • SOUND TRANSDUCERS • ENCLOSURES • MICROPHONES • BATTERY ACCESSORIES

CT10E-04S283-6

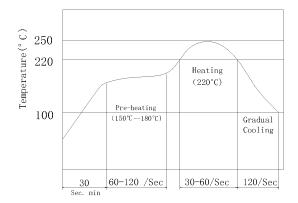
Rev. 1-2024 RoHS3 & REACH Electromagnetic Sound Transducers



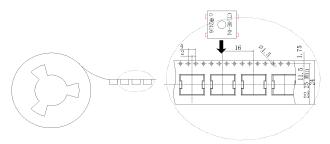
Recommended Footprint



Recommended Reflow Profile



Tape & Reel Packaging



1000 pieces per reel
Reel placed in vacuum sealed anti-static with 2 packs of desiccant
Sealed reel placed in square paper box (340x340x34mm)
5 boxes per package, 5000 pieces per package

Revision	Description	Ву	Date
0-2024	Original Specification	AL	2024-04-08
1-2024	Mechanical drawing was updated to show change in tolerance of the width of the solder pads which was changed from 4-1.5mm to 4-1.0mm	KG	2024-11-12

Warranty: For a period of one (1) year from date of shipping under normal operations conditions. This warranty does not apply to products damaged through misuse, abuse, improper installation, alteration, rework, or attempt to repair.

The information contained herein is believed to be correct, but no guarantee or warranty, express or implied, with respect to accuracy, completeness or results is extended and no liability is assumed. Challenge Electronics reserves the right to make changes in any specification, data or material contained herein.